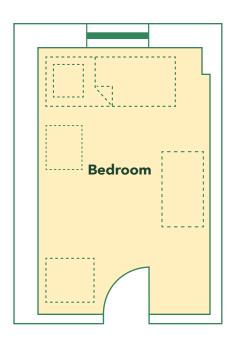


First Year Traditional Residence
Hall Measurements
(Presidents Park)





Bed Height:

3' (Constant throughout)

Drawers:


1ft 6in W x 1ft 6in D x 2ft 6in H (3 Drawers)

Wardrobe:

3ft W x 2ft 2in D x 6ft 7in H

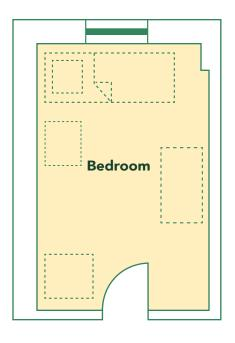
Desk:

2ft D x 3ft 7in W x 2ft 6in H









Bed Height:

3' (Constant throughout)

Drawers:

1ft 6in W x 1ft 6in D x 2ft 6in H (3 Drawers)

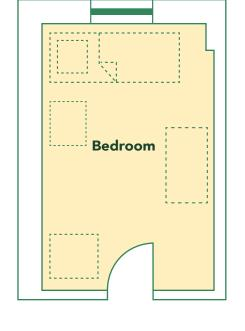
Desk:

3ft 7in W x 2ft D x 2ft 6in H

Closet:

3ft W x 2ft 5in D x 8ft H (2ft Shelf to ceiling)





First Year Traditional Residence
Hall Measurements
(The Commons)



Bed Height:

3' (Constant throughout)

Drawers:


1ft 6in W x 1ft 6in D x 2ft 6in H (3 Drawers)

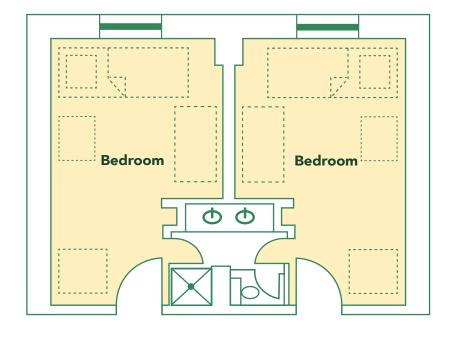
Desk:

3ft 7in W x 2ft D x 2ft 6in H

Closet:

2ft 11in W x 8ft H (3ft Shelf to floor)





First Year Suite Style Residence
Hall Measurements
(Dominion)



Bed Height:

3' (Constant throughout)

Drawers:


1ft 6in W x 1ft 6in D x 2ft 6in H (3 Drawers)

Desk:

3ft 7in W x 2ft D x 2ft 6in H

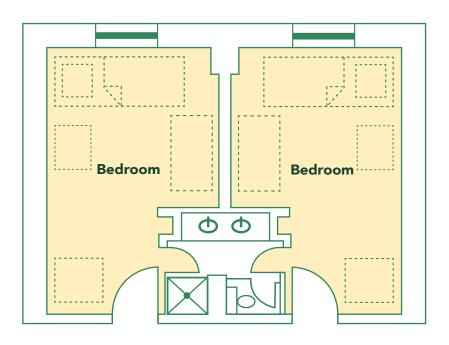
Closet:

2ft 11in W x 8ft H (3ft Shelf to floor)









Bed Height:

3' (Constant throughout)

Desk:

3ft W x 2ft D x 2ft 6in H

Drawers:

(2 Drawers)

Closet:

2ft 5in W x 1ft 7in D x 1ft 8in H 7ft 4in W x 1ft 7in D x 1ft 8in H (6ft 2in H - Floor to 1st shelf, 2ft 7inch H - 1st Shelf to ceiling